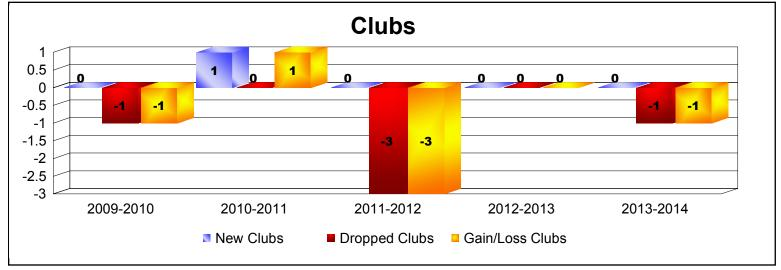
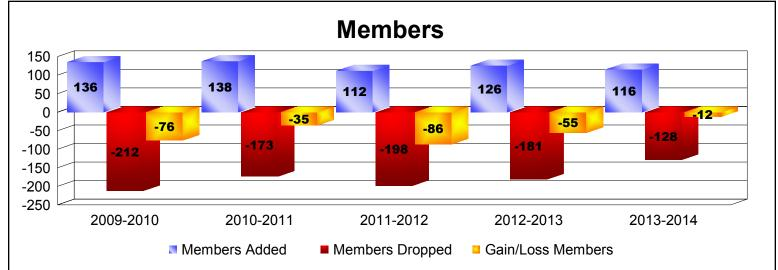
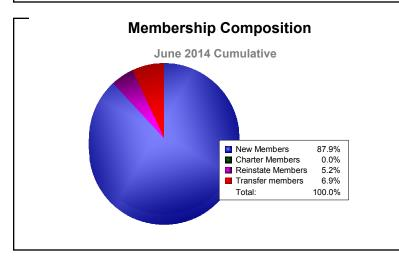
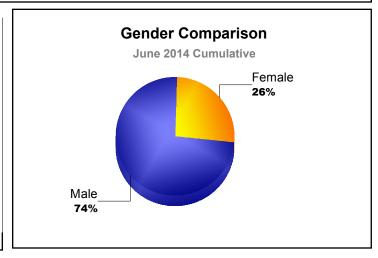
District 5 SE As of June 2014 Cumulative

Year	New Clubs	Dropped Clubs	Gain/ Loss Clubs	New Members	Charter Members	Reinstate Members	Transfer Members	Total Member Added	Total Members Dropped	Gain/ Loss Members
2009-2010	0	-1	-1	122	0	7	7	136	-212	-76
2010-2011	1	0	1	107	20	7	4	138	-173	-35
2011-2012	0	-3	-3	104	0	4	4	112	-198	-86
2012-2013	0	0	0	107	0	1	18	126	-181	-55
2013-2014	0	-1	-1	102	0	6	8	116	-128	-12
Average	0	-1	-1	108	4	5	8	126	-178	-53









MBR0065 Page 1 of 1 9/2/2014 12:28:27PM